

# **Fortinet Threat Report**

Matteo Arrigoni

Senior System Engineer marrigoni@fortinet.com

# **Agenda**

Overview

2018 Trends Highlights

Q1 Report



# FortiGuard Labs Overview



215 researchers

& analysts



480,000 research hours per year



Presence in



countries



Research



**Development** 



Innovation



**Response** 



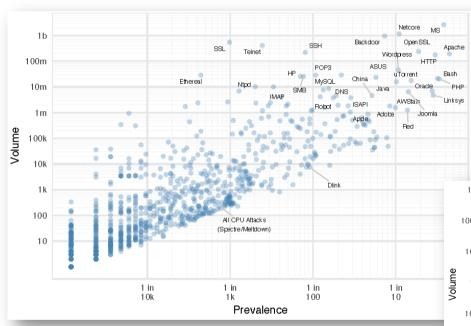
**Outreach** 



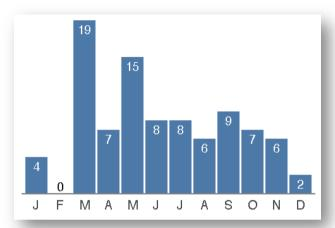
**Education** 



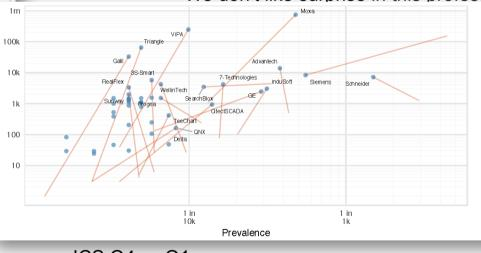
# **Threat Landscape Report 2018**



CPU exploits 1 in 3,000 organizations Attacks targeting Apache 1 in 6 organizations.



We don't like surprise in this profession



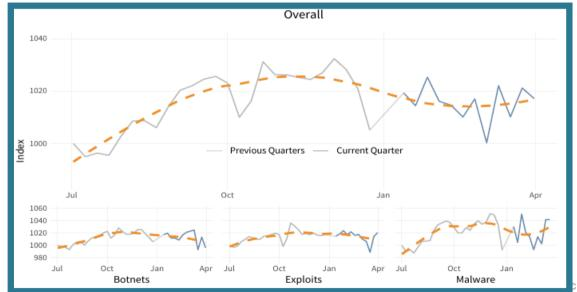
ICS Q4 vs Q1.

# **Q1 Report**

# **Threat Landscape Index**

### Is the Threat Landscape Getting Better or Worse?

- Q1 had more volatility than previous quarters especially for malware
  - 40 malware families, made the weekly top 5 list over the quarter when measured by volume per device
  - · But the shift wasn't extraordinary
- Overall, the threat landscape index rose slightly over 1% in Q1



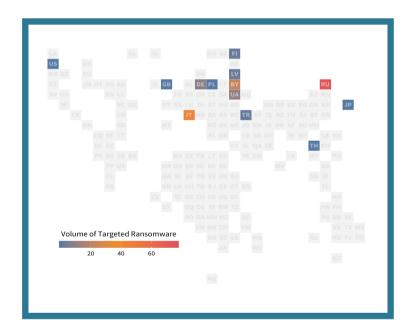


. All Rights Reserved.

# Ransomware: Targeted & Tailored

### Recent ransomware attacks exhibit a more designer and destructive nature

- Threat actors moving away from indiscriminate ransomware attacks to more targeted – more lucrative campaigns
- LockerGoga: disrupted operations at major Norwegian aluminum manufacturer – took weeks to remediate. Also targeted two American chemical companies, and a French engineering firm. Malware execution required administrative rights that would have necessitated an attacker to have already gained some sort of privileged access to the network, there was very little obfuscation. It's also curious that LockerGoga appears to lock victims out of their system.
- Anatova: pure 64-bit ransomware. Demands payment in Dash cryptocurrency. Avoids encrypting anything that impacts stability of system. The actors behind Anatova appear to have taken a cue from the operators of last year's prolific GandCrab in demanding ransom payments in Dash cryptocurrency instead of the usual bitcoins Avoids infecting computers being leveraged for malware analysis.
- · Russia, Bulgaria, Italy recorded highest volume



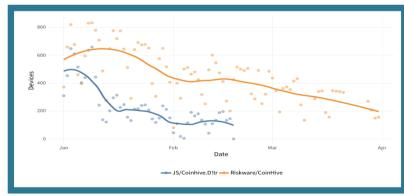
Volume of LockerGoga, Anatova, and GandCrab by country in Q1 2019

This is not typical opportunistic threat geographic distribution. The pattern here suggests targets of choice rather than targets of chance

# **Cryptocurrency Update**

### Coinhive - victim of its own success

- Coinhive the Monero-based cryptomining service shut down in Q1
  - As expected notable decline in detections of the 2 predominant Coinhive signatures
  - March 8<sup>th</sup> shutdown is evident for JS/Coinhive variant
  - Riskware/Coinhive signature likely due to lagging remediation of compromised servers
- JavaScript file could be installed on websites to generate income for the site owners
- The Monero transactions between parties were untraceable which made it attractive to cybercriminals
- Revenue was reported to be \$250K a month



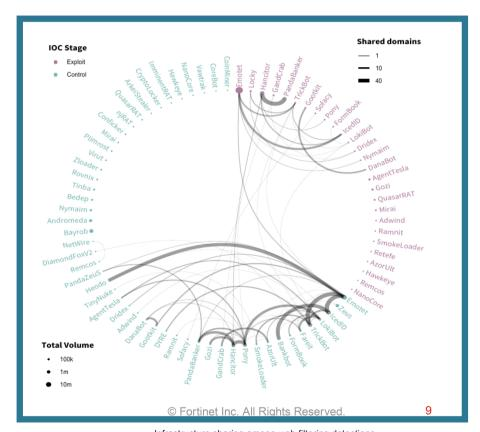
**F**#RTINET

Decline in Coinhive detections during Q1 2019

## **Shared Infrastructure**

Why Buy & Build When You Can Borrow

- Botnets are leveraging established infrastructure
- 60% of threats shared at least one domain
- Rare to find sharing across kill-chain stages
  - Except: 6 key botnets share 9 domains between kill-chain stages



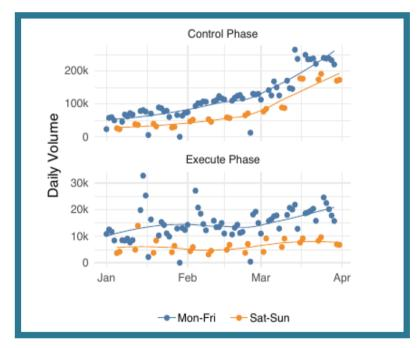


Infrastructure sharing among web filtering detections

# **Compromised Traffic Timeline**

### **Exploratory Analysis: Web Filtering**

- Web traffic blocks and logs attempted access to malicious, hacked or inappropriate websites
- We map type of website and phase of the kill chain where it occurs
- Analysis:
  - Blue dots are weekdays | Orange dots weekends
  - Pre-compromise activity is roughly 3x more likely to occur during workweek
  - Post-compromise traffic shows less differentiation
  - Exploitation requires someone to click on something (phishing email, etc.), while C&C activity does not and can occur at any time



Comparison of web filtering volume for two Cyber Kill Chain phases during weekdays (blue) and weekends (orange).

# FEBTINET: